
Product data sheet Characteristics

XB5PRJ45

panel mounted RJ45 port - Ø22 mm - for Ethernet connection



Main

Main		su O
Range of product	Harmony XB5	
Product or component type	Panel mounted RJ45 port	e 9
Device short name	XB5P	د د بو
		e D R
Complementary		cts for

Complementary				
Sale per indivisible qty	1			
Mounting diameter	22 mm			
Thickness	5 mm without protection cover 1.55 mm with protection cover plastic 1.55 mm with protection cover rigid plastic 1.52.5 mm with protection cover metal			
Bezel material	Plastic			
Fixing collar material	Plastic			
Integrated connection type	RJ45 Ethernet 10 Gbit/s			
Number of matings	750 cycles			
IP degree of protection	IP20 back IEC 60529 IP20 front IEC 60529			
Ambient air temperature for operation	-4070 °C			
Ambient air temperature for storage	-4070 °C			
Tightening torque	1.5 N.m	;		
Vibration resistance	5 gn 10500 Hz IEC 60068-2-6			
Standards	IEC 60603-7			
Product certifications	CSA UL listed			
Height	28 mm			
Width	28 mm			
Depth	36 mm			
Product weight	0.0266 kg			
Offer Sustainability				
RoHS (date code: YYWW)	Compliant - since 1645 - Schneider Electric declaration of conformity			
	Schneider Electric declaration of conformity			
les 00.0040				

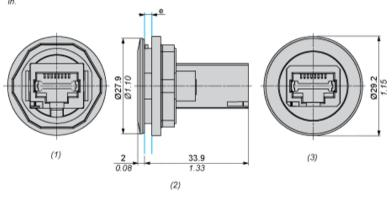
Offer Sustainability

RoHS (date code: YYWW)	Compliant - since 1645 - Schneider Electric declaration of conformity
	Schneider Electric declaration of conformity

Product data sheet **Dimensions Drawings**

Dimensions

mm in.



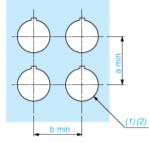
- (1) (2) (3) Back view
- Side view
- Front view
- (e)

Clamping thickness without accessory: 1.5 mm to 5 mm / 0.05 in to 0.19 in Clamping thickness with ZBSP1 & ZBSP2: 1.5 mm to 5 mm / 0.05 in to 0.19 in Clamping thickness with ZBSP3: 1.5 mm to 2.5 mm / 0.05 in to 0.10 in

XB5PRJ45

Panel Cut-out for Panel Mounted RJ45 Port

Connection by Screw Clamp Terminals or Plug-in Connectors

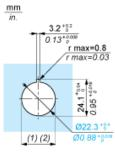


(1) (2) Diameter on finished panel or support

Ø22.5 mm recommended (Ø22.3 0+0.4) / Ø0.89 in. recommended (Ø0.88 in. 0+0.016)

Connections	a in mm	a in in.	b in mm	b in in.
By screw clamp terminal or plug-in connector	35	1.38	35	1.38

Panel Cut-out



Diameter on finished panel or support

(1) (2) Ø22.5 mm recommended (Ø22.3 0+0.4) / Ø0.89 in. recommended (Ø0.88 in. 0+0.016)