

Catalog
Number

Notes

Туре

**FEATURES & SPECIFICATIONS** 

# **INTENDED USE**

Ideal for mounting above entryways and loading docks.

### CONSTRUCTION

Rugged, corrosion-resistant die-cast aluminum back housing and hinged door frame. Castings are sealed with a one-piece gasket to inhibit the entrance of external contaminants. Lens is thermal- and shockresistant clear tempered glass. Finish is bronze polyester powder paint for lasting durability.

## OPTICS

Anodized aluminum reflector, provides IES cutoff distribution. Optional full cutoff visor available. Medium-base lamp included in carton.

#### ELECTRICAL

HID: Ballast is high-reactance, high-power-factor for 100-150W. Ballast is 100% factory-tested. Socket: Medium-base socket, nickel-plated screw shell and center contact.

#### INSTALLATION

Housing is configured for mounting directly over a standard 4" outlet box or for surface wiring via any of three convenient 1/2" threaded conduit entry hubs.

#### LISTING

UL Listed to US and Canadian safety standards (see Options). Suitable for wet locations (25°C maximum ambient temperature).

## WARRANTY

2-year limited warranty. Complete warranty terms located at:

www.acuitybrands.com/CustomerResources/Terms\_and\_conditions.aspx

Note: Actual performance may differ as a result of end-user environment and application. Specifications subject to change without notice.

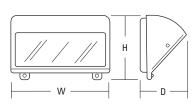




**Cutoff Wall Packs** 

METAL HALIDE: 100-175W **HIGH PRESSURE SODIUM: 150W** 





Specifications

Height: 10-1/4 (26.0) Width: 13 (33.0) Depth: 8-1/2 (21.5) \*Weight: 16.45lbs/ 7.46kg

All dimensions shown in inches (centimeters) unless otherwise noted. \*Weight as configured in example below.

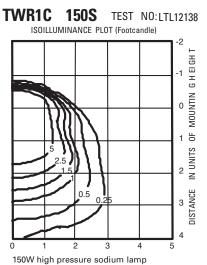
## ORDERINGINFORMATION

## Example: TWR1C 100M TB LPI

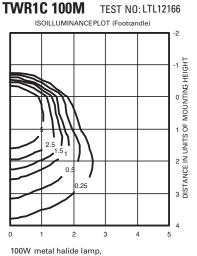
Catalog Number	Wattage	Voltage	Photocell included	Lamp included	Available in Canada
Metal halide					
TWR1C 100M TB LPI	100	120/208/240/277	Ν	Y	N
TWR1C 150M TB LPI	150	120/208/240/277	Ν	Y	Ν
High pressure sodium					
TWR1C 150S TB LPI	150	120/208/240/277	Ν	Y	Ν

## Accessories: Order as separate catalog number. Shipped separately TWR1C FCV U Full cutoff visor

TWR1C WG U Wireguard



Footcandle values based on 10' mounting height, 15800 rated lumens. Luminaire Efficienc y: 66.9%



Footcandle values based on 10' mounting height, 8500 rated lumens. Luminaire Efficiency: 69.0%

