## TEGORY WINNER

# CONDUIT | Perfect for Hard to Reach Cut-In Boxes

The Conduit Locknut Wrench was recently awarded EC&M magazine's Product of the Year in the Hand Tools category. This tool provides a unique solution for attaching locknuts.

Cut-in boxes are very narrow and deep making them hard to reach and usually too small for most hands to easily attach conduit connectors.

The patented drive shaft design uses a stationary twisting motion to easily loosen and tighten conduit connectors in tight or deep cut-in boxes. Turn a complicated operation into an easy two hand task.







- Easily attach locknuts in tight or deep cut-in boxes
- For 1/2" and 3/4" connectors
- · Direct-drive heads rotate each other when twisted
- Heavy duty steel construction enables needed torque for extra tight connectors.



Try-Me Counter Display (Cat. No. 94101)

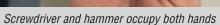



For Professionals... Since 1857

Many cut-in boxes are hard to reach. Traditional methods to tighten or loosen don't always work.










Limited lateral movement (using D338-8)




Boxes too deep for fingers

### **SOLUTION:**

Turn a complicated operation into an easy two hand task.





Eliminates need for lateral tool movement





See our complete line of Wire Pulling & Conduit Tools www.kleintools.com



