

FEATURES

Application

The LZ Series is an indoor emergency lighting unit with 10 - 30W capacity utilizing a sealed lead-calcium battery in 6 VDC. Supplied standard with two halogen MR16 lamps. High-output LED based MR16 option provides increased spacing, additional run-time and/or increased remote capacity. Matching remote heads are also offered. The integrated lamp design offers greater protection from vandalism.

Construction

Available in two housing sizes, one for standard capacity models (LZ2, LZ15) and increased depth for higher capacity models. Made from UV stabilized thermoplastic with a snap-together design in white or black finish. Includes test switch and AC-ON indicator.

Installation

Unit mounts to 31/2", 4" octagon or 4" square boxes. Back-plate provides a universal knockout pattern for mounting to outlet box. Keyholes provided for securing housing to wall surface. LZ2 and LZ15 can be ceiling mounted. All AC connections made inside unit housing.

Illumination

The LZ Series provides illumination with two halogen MR16 lamps positioned inside an adjustable "eyeball" style housing. Optional lamps for greater light output include 10W MR16 and maximum coverage high-output LED based MR16.

Compliances

UL 924 Listed (optional damp location listed)

NFPA 70

NFPA 101

ADA compliant (LZ standard models only)

U.S. Patent Nos. D400,991, D419,708, D400,995, 6,280,042 and 6,019,477

Warranty

Fixture: 3 Years Full, 5 Years Full with Spectron

Battery:

Lead-Acid Models - 2 Years Full. 3 Years Pro Rata Ni-Cad Models - 2 Years Full, 8 Years Pro Rata Lifetime LED Warranty

LZ Series

Designer Emergency Lighting Unit 15W

Catalog Number Comments Туре



Standard Size



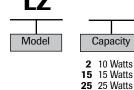
30 Watt Capacity with deep housing



LZR remote heads (sold separately)



ORDERING GUIDE



Capacity

30 30 Watts

Battery Type

Blank Lead-Calcium

Rating Blank Standard Model

Damp Location Listing 4, 5 **Output Volts**

Blank

Self-Diagnostics

Blank None Spectron® Self-test/ Self-diagnostic Electronics 2

Options Blank 5W Halogen lamps 10W

10W Halogen lamps 1 03L 3W LED Lamps 3 Black finish В

Voltmeter

Unit supplied without lampheads 6

220-240VAC. 60 Hz operation

Aux 2-conductor line cord, 120VAC only 7 A31 Auxiliary 3-conductor

line cord, 120VAC only 8



Must order with damp location listing on LZ2 model

Not available with LZ2I and LZ15I Spectron® equipped unit

Not available with -03L (LED) option 5 Only available with LZ2 or LZ25

Available with LZ30 model only

Available on LZ2 only

Available on all models except LZ2





LZ Series

Designer Emergency Lighting Unit 15W

		Voltage	Battery	Lamp	Capacity	Runtime	Extended Runtime	Remote Watts	Number of Remotes: 5W HAL	Number of Remotes: 10W HAL	Number of Remotes: 3W LED
LED DAMP STANDARD	LZ2	6VDC	Lead Calcium	5W HAL	10 watts	90 min.	No	0	0	0	0
	LZ15	6VDC	Lead Calcium	5W HAL	15 watts	90 min.	Yes	5	1	0	1
	LZ30	6VDC	Lead Calcium	5W HAL	30 watts	90 min.	Yes	20	4	2	6
	LZ2D	6VDC	Lead Calcium	5W HAL	10 watts	90 min.	No	0	0	0	-
	LZ25D	6VDC	Lead Calcium	5W HAL	25 watts	90 min.	Yes	15	3	1	-
	LZ2-03L	6VDC	Lead Calcium	3W LED	10 watts	90 min.	No	0	0	0	0
	LZ15-03L	6VDC	Lead Calcium	3W LED	15 watts	90 min.	Yes	9	1	0	3
	LZ30-03L	6VDC	Lead Calcium	3W LED	30 watts	90 min.	Yes	24	4	2	8

SPECIFICATIONS

Standard Features:

- · External push-to-test switch and AC-ON indicator
- Low voltage disconnect
- Transformer isolation
- · Temperature compensated charger circuitry
- · MR16 Halogen lamp with rated 200 hour life
- Standard 120/277VAC, 60Hz.
- · Optional 220/240VAC, 50/60Hz
- · Weight is 4-12 lbs. depending on capacity

Optional Features:

- Spectron® self-test/self-diagnostic circuitry monitors lamp status, lamp load transfer circuitry
 and battery capacity; displays any fault detected via a flashing code. Automatically runs periodic
 diagnostic routines to ensure unit readiness. Multicolor LED indicates fault condition and
 charging status.
- LED MR16 lamps rated at 50,000 hour life expectancy
- · Available without integral lamp heads for added run time or remote capacity operation.

Operating Temperature Range:

Standard models: 20°C to 30°C (68°F to 86°F)

Damp location models: 10°C to 40°C (50°F to 104°F)

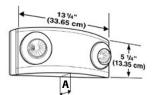
Power consumption for LZ2 and LZ15

Maximum: 4.0W, 120VAC or 277VAC **Normal:** 1.3W, 120VAC or 277VAC

Power consumption for LZ30

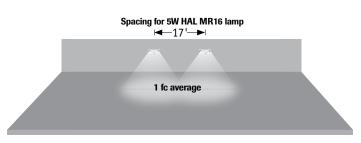
	Lead-Acid Battery					
	6 Volt	12 Volt				
Maximum	14W	14.0W				
Normal	1.8W	2.0W				


DIMENSIONS

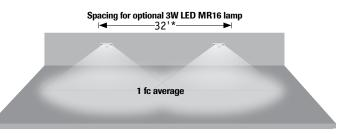


Standard size (LZ2, LZ15) depth is 3.625" (9.2cm). LZ30 model depth is 5.125" (13cm).

APPLICATION DATA







Meets Life Safety Code minimum illuminance of 0.1 fc and average illuminance of 1.0 fc. Assumes open space with no obstructions, mounting height of 7.5', ceiling height of 9' and reflectances of 80/50/20 on a 3' path. Photometry files available on the Dual-Lite web site (www.dual-lite.com).

* Due to limitations in aiming